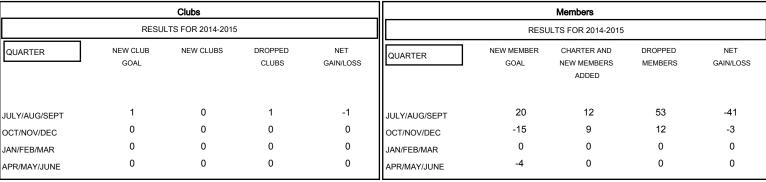


MONTHLY MEMBERSHIP PROGRESS REPORT

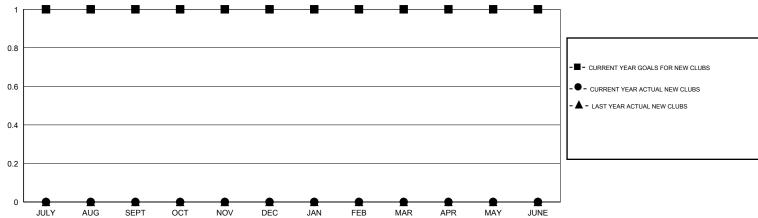
District 11 C1

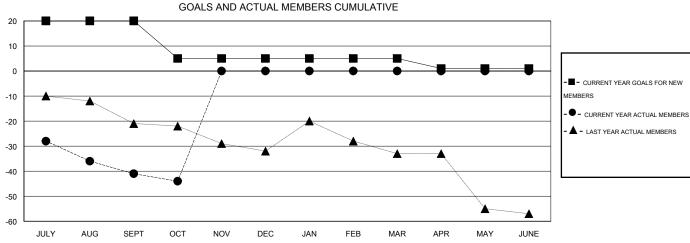
Results as of: 10/31/2014

GMT: THOMAS MATNEY LOCATION MICHIGAN GMT CA 1









DROPPED CLUBS: 1		9 CLUBS OF 40 ADDED 1 OR MORE NEW MEMBERS	GENDER DISTRIBUTION		
			MALE	748 (71.65%)	
			FEMALE	296 (28.35%)	
DROPPED MEMBERS					
DECEASED	3	CLICK HERE FOR HEALTH ASSESSMENT DATA			200
CLUB CANCELLED	14		FAMILY UNIT MEMBERS		200
OTHER	48		HEAD OF HOUSEHOLD		97
TOTAL	65		NON-HEAD OF HOUSEHOLD		103